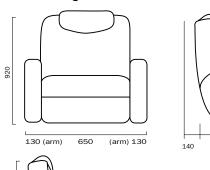
Drifter

Product guide



1050 (from wall to front)

NOTE: If you choose a wedge component you will need to add an additional 130mm to the

rear length meaurement, eg, for a chair with

measurement is 910mm.

one arm and one wedge, the front L-to-R

while L-to-R at rear measures 1040mm.

1600 when fully reclined

The optional, adjustable head

term comfort for taller people.

The Drifter is also a breeze to

clean, thanks to the absence of old fashioned dust trapping

pillow-style cushions. Most

components, including the

chaise foot pad, detach easily

rest ensures maximum long

An adjustable swing table is

also available.

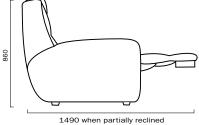
for maintenance.

Available in leather or

the fabric of your choice.

Guaranteed for ten years.

910



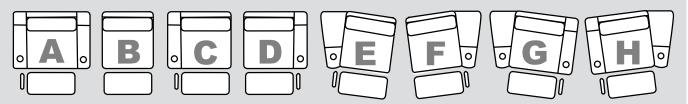
Form and function are strongly aligned and quietly accentuated by the curved solid timber trim in the clean, elegant lines of Drifter.

This practical design features interlocking seats and arms that easily facilitate custom designed floor plans, allowing you to maximise space and optimise seating capacity in lounge rooms, home theatres and media rooms.

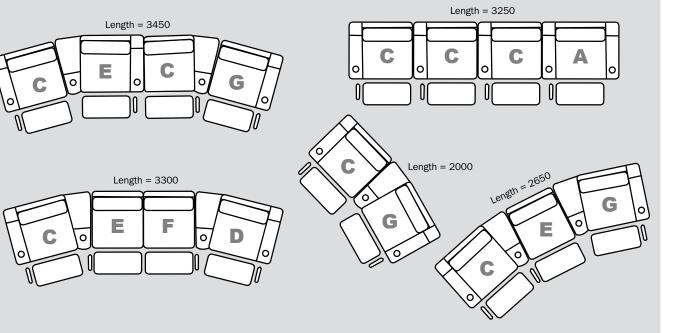
A one-touch control operates the quiet, electically powered mechanism, allowing the seat's occupant to pause and stop in any desired position between upright and fully reclined.

Components

Optional drink holders, adjustable 280mm swivel tables and adjustable headrests by request. Triangle wedge arms also available separately.



Endless variations....





22 Byrnes Street, Botany NSW 2019, Sydney Australia | www.sofaestablishment.com.au m +61 (0)408 998 398 | f +61 (02) 9316 6949 | e info@sofaestablishment.com.au